RETRO-Fusion[™] 500

500W Incandescent Replacement LED Engine 120V • 277V • 240VAC • CSA



Energy efficient LED Light Engine

Designed to retrofit directly into existing fixtures.

The RETRO-Fusion is a CSA listed, Energy Star 2.0 retrofit kit that rapidly transforms existing inefficient incandescent fixtures into energy efficient LED fixtures. Our patented technology allows the fixture to smoothly dim from 0-100% utilizing existing dimming technology. Retrofit kits are available with a variety of options for both recessed and pendant style fixtures. Installation is as easy as changing a light bulb. Our LED technology creates even fields and delivers consistent color. The RETRO-Fusion 500 delivers more light than most 500 watt incandescent bulbs it replaces with only a 49 watt load.

10 Year LED Array Warranty

What the RETRO IS

- · More cost effective than fixture replacement
- · Large lumen output for this section of the market
- Listed for screw in replacement
- Energy Star certified 2.0
- Dims on existing dimming systems with no additional installation of control system
- 0-100% dimming without flicker, pulse, or stepping
- 80+ High CRI

Electrical Data

- 49 Watts (49.07)
- Power Factor (PF) .9955
- Lumens: 5676 @ 2700K
- Lumens per watt: 115.67
- LM 70: >50,000 Hours
- CRI@2700K: 82,R9+4.9
- 1 lb 12.9 oz 15.1 w/ Reflector

Applications

- 9 feet to 50 feet high ceilings
- · Where dimming is a key concern
- Where there is no desire or budget to replace existing fixtures
- Where access is limited
- · Where Energy Star is required
- Where a custom solution is requiredWhere the ceiling cannot be disturbed

Typical Installations

- Auditoriums
- · Houses of worship
- Arenas
- Lobbies
- Museums
- · Educational facilities
- Convention centers

Base Types

E26- Edison

E11- Mini Candelabra

CCT Lumen Output

2700K: 5676 Lumens
3000K: 6024 Lumens
3500K: 6239 Lumens
4000K: 6309 Lumens
5000K: 6372 Lumens

Fixture Lenses

all 15 Degrees	
all 23 Degrees	
all 46 Degrees	
hort 26 Degree	
hort 40 Degree	
hort 59 Degrees	
hort 70 Degrees	
None 120 Degrees	

Color Temp

2700К -	
3000K - Standard	
3500K -	
4000K -	
5000K -	

+5

+6

Order Guide

				•] -] -	
Fixture Type	Base Type	2	Color Temp	CRI*	Optics	Accessories	Housings	Warranty
R500 - F	E11	E26	2700K	80, 90, 97	Tall 15	Diffuser	Pendant Large	10 Year LED Array
	1 3/4"	1"	3000K	80, 90, 97	Tall 23	E26 Extender 1"	Pendant Small	3 Year Standard
	2 ^{3/4} "	1 1/2"	3500K	80, 90	Tall 46	E26 Extender 2"	Recessed Can	+1
	4"	2 ^{1/2} "	4000K	80, 90, 97	Short 26			+2
	4	۷	5000K	80, 90	Short 40			+3

Short 59

Short 70

*If blank 80 is

issued

E39 - Mogul * BD15A * Specific Height

NONE- 120 Degrees

*E39 and BD15A require an E26 base with adaptors used to make this unit compatible with these base types.

* Chips with a CRI greater than 80 are an additional 6 weeks beyond standard delivery





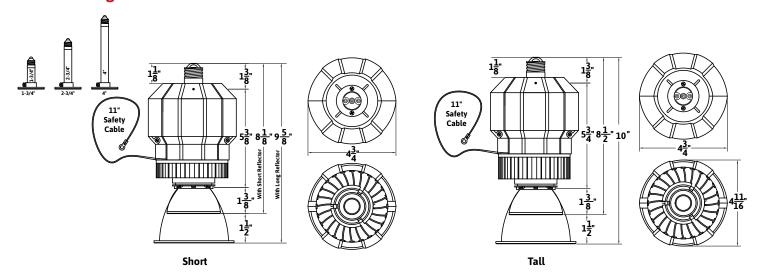


RETRO-Fusion[™] 500

500W Incandescent Replacement LED Engine 120V • 277V • 240VAC • CSA



Fixture Drawing



Weight: 1lb 12.9oz w/Reflector

Weight: 1lb 15.1oz w/Reflector

Photometrics (R500) 3,000K

Multiplication Factor for Color Temperature

- to convert to 2,700 Kelvin fc X .9488
- to convert to 3,500 Kelvin fc X 1.0196
- to convert to 4,000 Kelvin fc X 1.0439
- to convert to 5,000 Kelvin fc X 1.0617

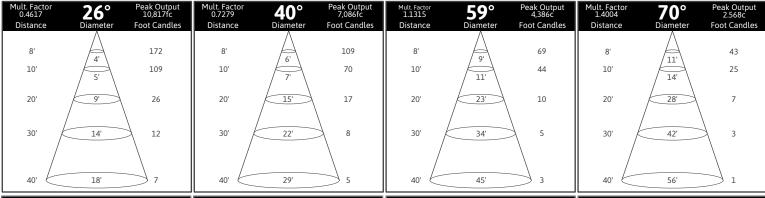
To Solve Footcandles Over A Distance

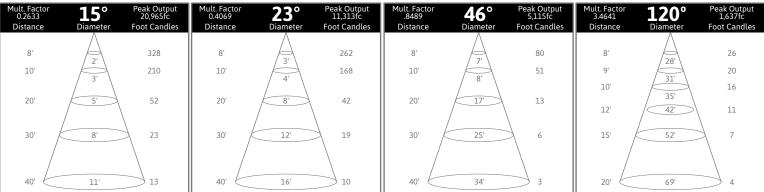
Peak Output

(Distance X Distance)

To Solve Area Over A Distance

Distance X Mult.Factor





Contact your local representative or dealer for IES files.





